





This official seal is your assurance that Nintendo® has reviewed this product and that it has met our standards for excellence in workmanship, reliability and entertainment value. Always look for this seal when buying games and accessories to ensure complete compatibility with your Nintendo Entertainment System®

This game is licensed by Nintendo® for play on the



Nintendo @ and Nintendo Entertainment System@ are trademarks of Nintendo of America Inc.

CARE OF YOUR GAME

- Always make sure the power is off when inserting or removing the game pak from your computer.
- This is a high precision game pak. Avoid subjecting it to extreme temperatures or shocks. Store at room temperature. Never attempt to dismantle it.
- Do not touch the terminal connectors or get them wet or the circuitry may be damaged. Never insert your fingers or any metal objects into the terminal leads.
- Use of thinners, solvents, benzene, alcohol and other cleaning agents can damage the game pak.

Taito® and Sky Shark® are registered trademarks of Taito America Corp. © 1988.


THANK YOU

for buying Sky Shark® from Taito®.

This arcade hit is now yours to enjoy at home.

For the most fun, read this instruction manual thoroughly before you begin your battle.

		P	ALGIE
THE STORY			2
HOW TO OPERATE			
HOW TO PLAY			
SCORING			6
BONUS ITEMS			
HINTS AND TIPS			
COMPLIANCE WITH FCC REGULAT	OHIE		12
WARRANTY			15

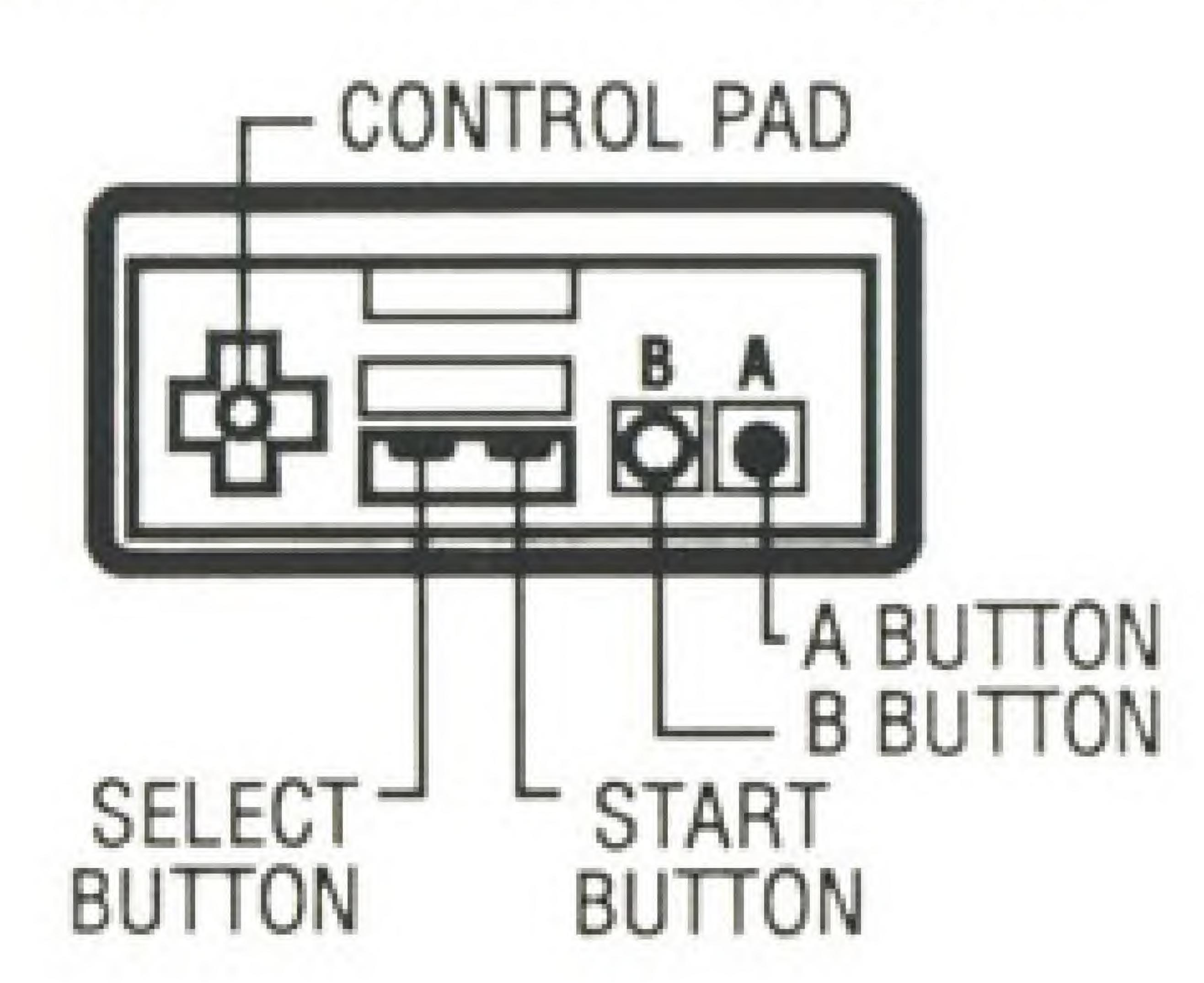





Controller

Controller 1 - Player One Controller 2 - Player Two

Key Pad Moves P-40 fighter





"A" Button

"B" Button

Fires Machine Guns Launches Bombs





HOW TO OPERATE (continued)

Select Button

- Press the SELECT button to choose a 1 or 2 player game.
- The number of players is shown by the blue aircraft in the lower left corner of the title screen.

Start Button

- Press the START button to begin play.

Pause Function

- Press the START button during play to pause the game.
- Press the START button again to resume play.

Continue Option

At the end of the game, you can continue from the last level played by pressing the **START** button before the timer reaches zero. A player can **CONTINUE** three times.

HOW TO PLAY

Each player starts with four aircraft and three bombs per aircraft. A P-40 is lost when it collides with an enemy target or is shot down. The game ends when the number of aircraft reaches zero.

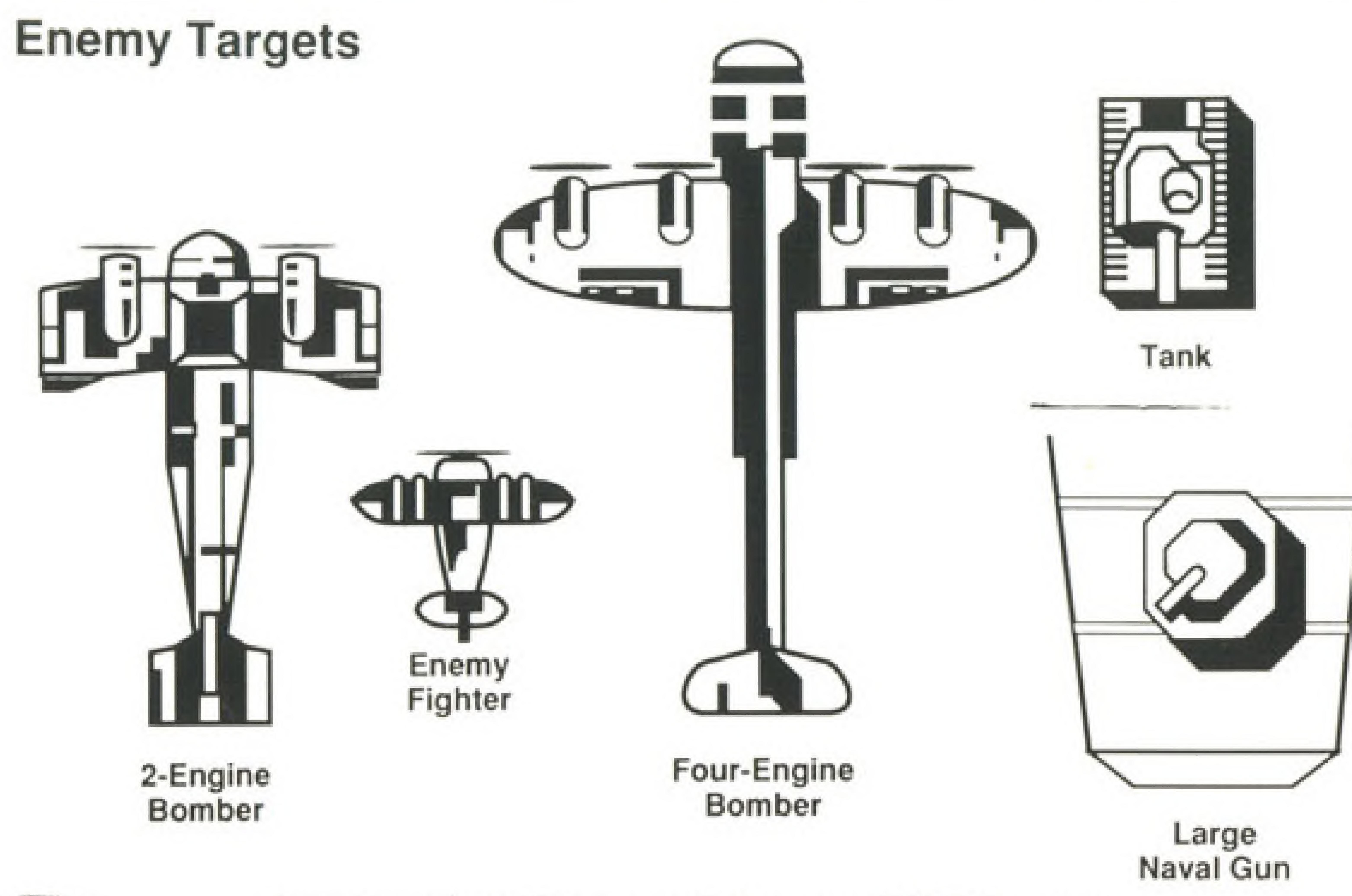
Take off from the airfield and head out over enemy territory. Use your wits and your weapons to bring down flying fortresses and bandit squadrons. Conquer the red formations and increase your fire power! Beware of heavy ground attack from artillery and tanks. As the ocean comes into view, fleets of gunboats and battleships cruise at flank speed to intercept you.

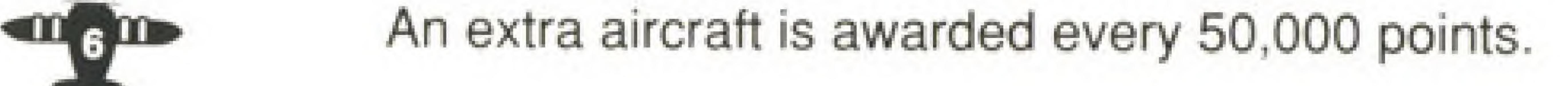
Sky Shark has five levels. Each level is completed when you reach the next airfield.





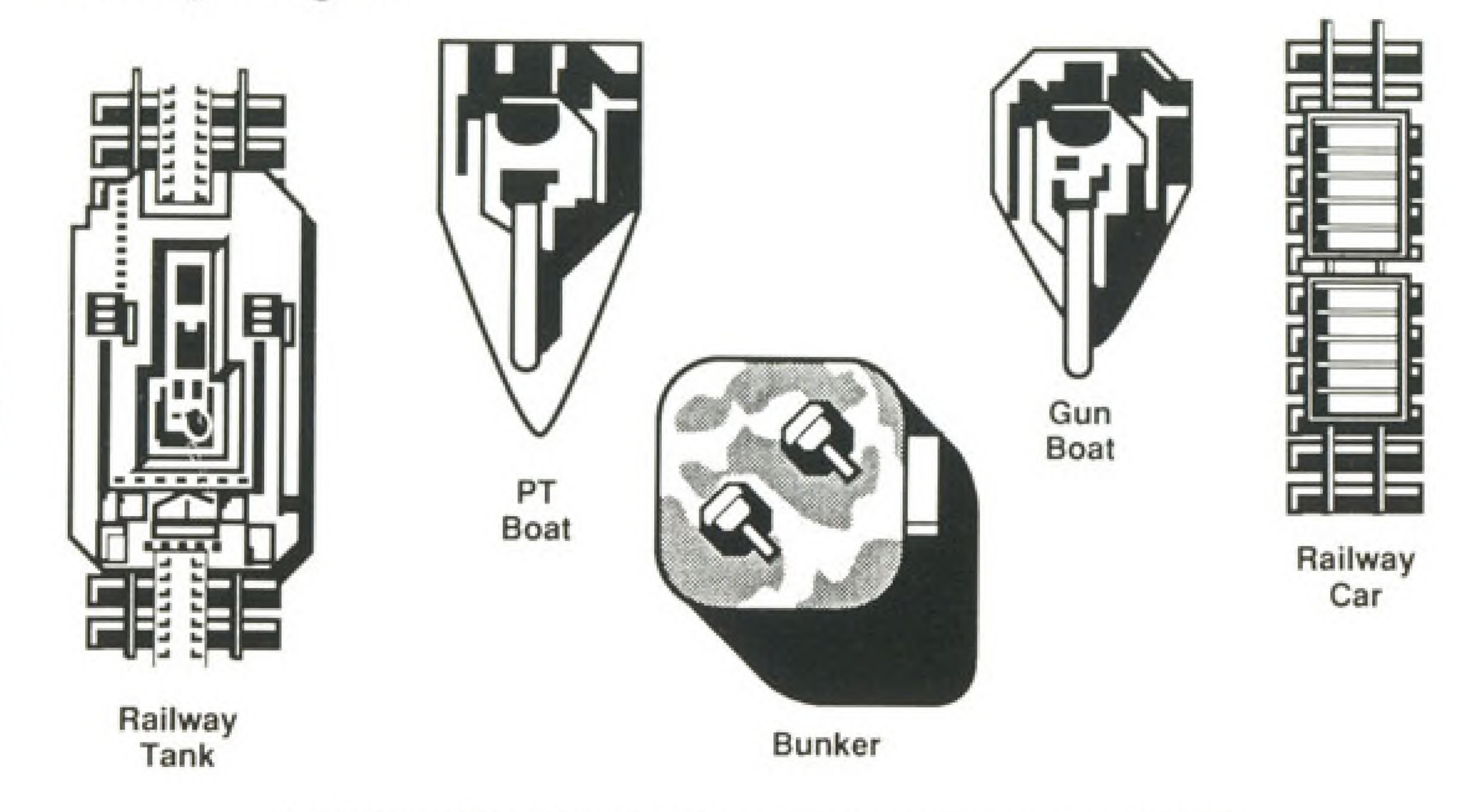
SCORING





SCORING (continued)

Enemy Targets

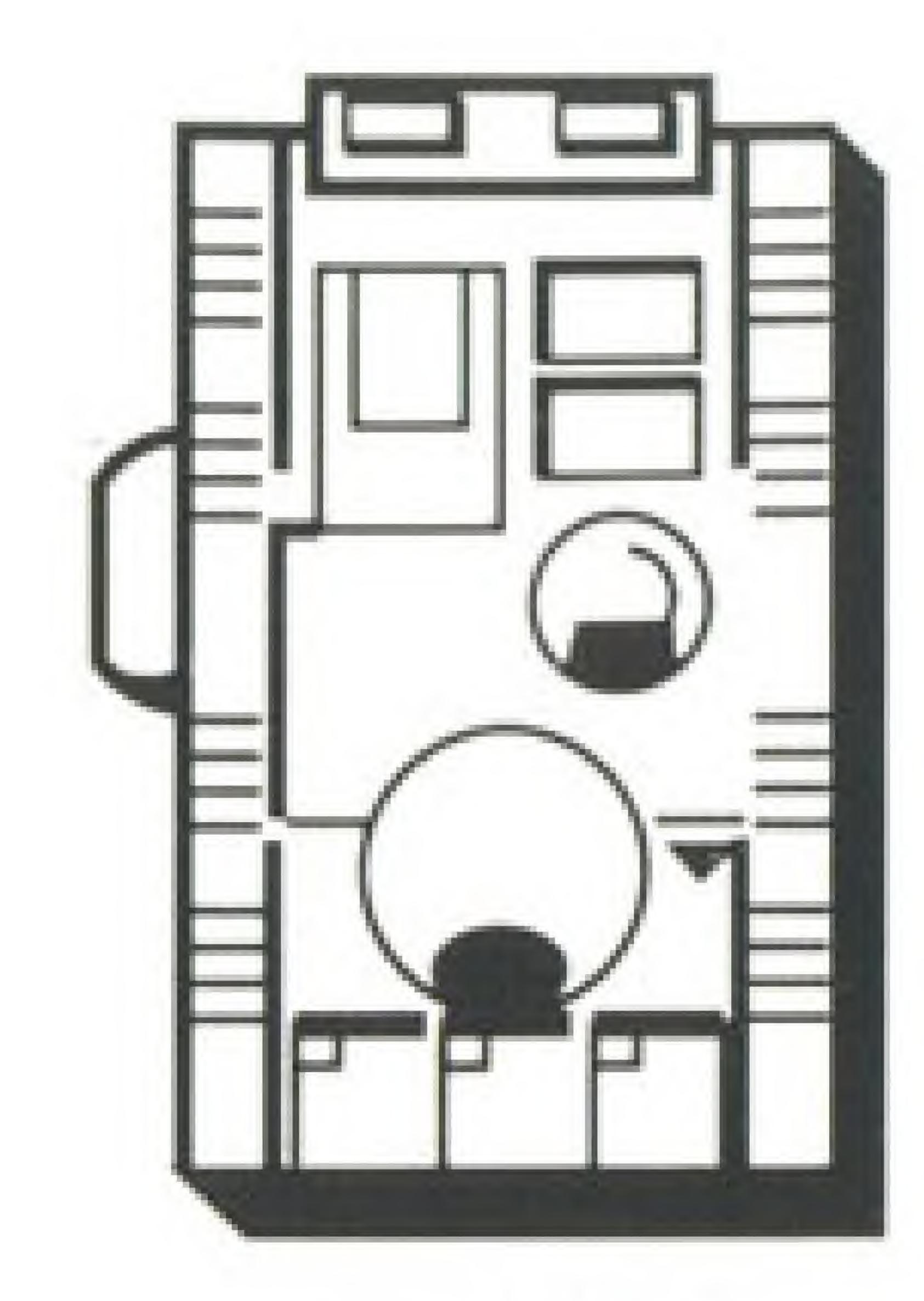


A player who successfully reaches the next airfield is awarded 3,000 points for each remaining bomb.

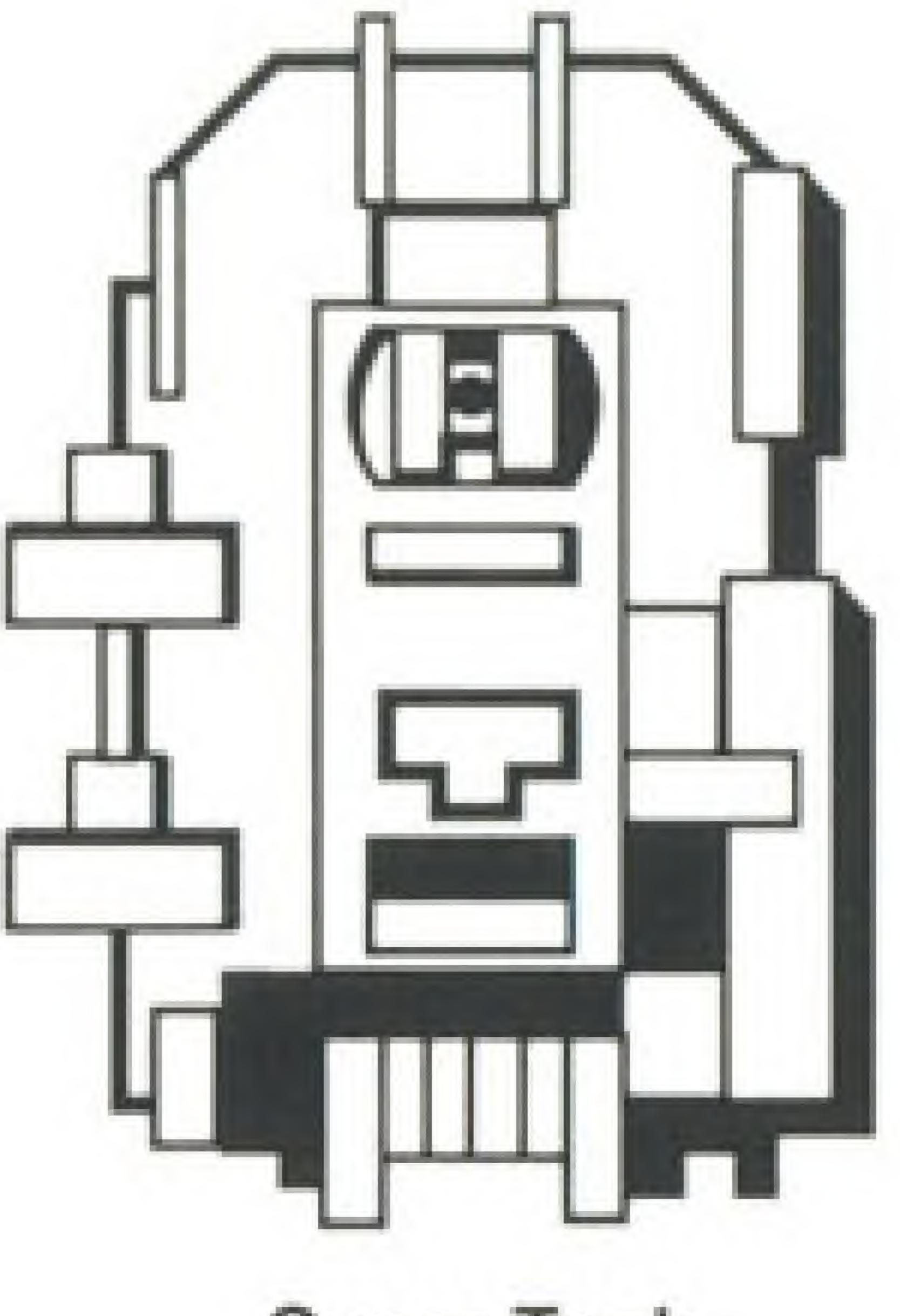


SCORING (continued)


Enemy Targets



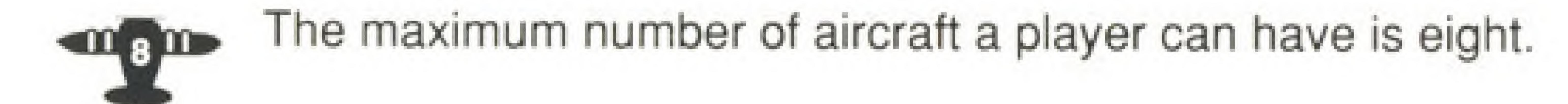
Super Tank, level 1



Super Tank, level 2



Single-Engine Bomber



BONUS ITEMS

"B" Symbol



A player always starts each level with three bombs. Some enemy ground targets display a "B" when destroyed. Capture this symbol and add an extra bomb to your load. The maximum number of bombs a player can have in a current level is eight.

"S" Symbol



Shoot down a formation of eight red aircraft and the "S" will appear. Each one you collect increases the firepower of your current P-40. This special ability is lost if your P-40 is shot down.

1st S	Four Shots
2nd S	Four Shots Spread Wide
3rd S	Five Shots
4th S	Six Shots
5th S	Seven Shots
6th S	Seven Shots Spread Wide



BONUS ITEMS (continued)

Aircraft

Shoot down a formation of eight yellow planes and receive a bonus of 1,000 points.

High Score Screen

Enter your initials by pressing the left/right arrow keys and pressing the "A" button.

HINTS AND TIPS

- Increase your fire power by gathering "B" and "S" symbols.
- Save your bombs for ground targets or heavy enemy assaults.
- Sometimes a bomb can knock out waves of bullets.
- Beware of tanks hiding under the trees.
- Don't get trapped in a corner; keep moving.
- The heavy bomber in level five has a weak spot.





COMPLIANCE WITH FCC REGULATIONS

This equipment generates and uses radio frequency energy and if not installed and used properly, that is, in strict accordance with the manufacturer's instructions, may cause interference to radio and television reception. It has been type tested and found to comply with the limits for a Class B computing device in accordance with the specifications in Subpart J of Part 15 of FCC Rules, which are designed to provide reasonable protection against such interference in a residential installation. However, there is no guarantee that interference will not occur in a particular installation. If this equipment does cause interference to radio or television reception, which can be determined by turning the equipment off and on, the user is encouraged to try to correct the interference by one or more of the following measures:

- Reorient the receiving antenna
- Relocate the NES with respect to the receiver
- Move the NES away from the receiver
- Plug the NES into a different outlet so that the computer and receiver are on different circuits.

If necessary, the user should consult the dealer or an experienced radio or television technician for additional suggestions. The user may find the following booklet prepared by the Federal Communications Commission helpful: "How to Identify and Resolve Radio-TV Interference Problems." This booklet is available from the U.S. Government Printing Office, Washington, DC 20402, Stock No. 004-000-00345-4.




TAITO SOFTWARE, INC. LIMITED WARRANTY

Taito Software, Inc. warrants to the original purchaser of this Taito product that this cartridge is free from defects in materials and workmanship for a period of ninety (90) days from the date of purchase. This Taito product is sold "as is", without expressed or implied warranty of any kind, and Taito is not liable for any losses or damages of any kind resulting from the use of this product. Taito agrees for a period of ninety (90) days to either repair or replace, at its option, free of charge, this Taito product when returned to a Taito authorized dealer, with dated proof of purchase.

This warranty shall not be applicable and shall be void if the defect in this Taito product has arisen through abuse, unreasonable use, mistreatment or neglect. THIS WARRANTY IS IN LIEU OF ALL OTHER WARRANTIES AND NO OTHER REPRESENTATIONS OR CLAIMS OF ANY NATURE SHALL BE BINDING ON OR OBLIGATE TAITO. ANY IMPLIED WARRANTIES APPLICABLE TO THIS SOFTWARE PRODUCT, INCLUDING WARRANTIES OF MERCHANTABILITY AND FITNESS FOR A PARTICULAR PURPOSE, ARE LIMITED TO THE NINETY (90) DAY PERIOD DESCRIBED ABOVE. IN NO EVENT WILL TAITO BE LIABLE FOR ANY SPECIAL, INCIDENTAL, OR CONSEQUENTIAL DAMAGES RESULTING FROM POSSESSION, USE, OR MALFUNCTION OF THIS TAITO PRODUCT.

Some states do not allow limitations as to how long an implied warranty lasts and/or exclusions or limitations of incidental or consequential damages, so the above limitations and/or exclusions of liability may not apply to you. This warranty gives you specific rights, and you may also have other rights which vary from state to state.

11715 North Creek Pkwy South, Suite 110 . Bothell, WA 98011



LOOK FOR OUR OTHER EXCITING GAMES!



AVAILABLE NOW!

AVAILABLE NOW!

AVAILABLE NOW!